

[Leksono\* *et al.*, 7(1): January, 2018] IC<sup>TM</sup> Value: 3.00



# **T**IJESRT

## INTERNATIONAL JOURNAL OF ENGINEERING SCIENCES & RESEARCH TECHNOLOGY

## DESIGNING PROPELLER OF MINISUBMARINE 22 M BY USING STANDARD SERIES DATA

Setyo Leksono<sup>1)</sup>, Zulis Irawanto<sup>2)</sup>, M Guruh Gatot Santosa<sup>3)</sup>, Dewi Kartikasari<sup>4)</sup>

<sup>1)</sup>Senior Researcher, Indonesian Hydrodinamics Laboratory

<sup>2)</sup>Project Model Testing, Indonesian Hydrodinamics Laboratory

<sup>3)</sup>Program Manager, Indonesian Hydrodinamics Laboratory

<sup>4)</sup>Senior Program Manager, Indonesian Hydrodinamics Laboratory

## DOI: 10.5281/zenodo.1135886

### ABSTRACT

Mini submarine with 22 meters in length , hull diameter of 3 meters and 130 ton in displacement is very common operated for shallow water. The choice of propeller as a propulsion of minisubmarine is the important role in the designing of minisubmarine 22 m. The powering calculation specially resistance calculation of minisubmarine is carried out by using the Viginia Technology (VT) method and submarine sister for getting similar data. Based on the result of powering calculation, designing propeller was to be done by using the B-series Propeller The choice of the blade area ratio, pitch diamater ratio number of blade , rpm and diamater of propeller depend on the required thrust and the the available power. It's found that the propller B7-85 with PDRA 0.9 and the number of blade 7 is suitable for the propulsion of minisubmarine 22 m.

**KEYWORDS**: *minisubmarine*, *powering*, *design*, *propeller*, *suitable* 

#### I. INTRODUCTION

In the initial ship design stage, it is necessary to predict the performance of the considered propeller. For this purpose the commonly preferred open water is the Wageningen B screw propeller series. The experimental data of this series were firstly reported by Troost [1]. Later some corrections were made on the series by taking the scale effects into account. The results of the study are presented by van Lammeren et.al. [2]. Great information of the Wageningen propeller series is also published by G Kuiper [3] A detailed regression analysis was made for the performance characteristics obtained from the Wageningen B propeller series by Oosterveld and van Oossanen [4]. They presented the open water propeller characteristics of the Wageningen B series for the Reynolds number at 2 x  $10^6$  as polynomial functions. The variable parameters relating these series are the propeller blade number (Z), the blade area ratio (A<sub>E</sub>/A<sub>0</sub>), and the pitch ratio (P/D).

In this paper, a practical design approach for designing propulsion for mini submarine is presented by using the Wageningen B series propellers for a case where the delivered power ( $P_D$ ), the advance speed ( $V_A$ ) and the revolution number (n) is known. A set of propellers suitable for a wide loading range is developed by the use of open water diagram polynomials representing the open water diagrams of the Wageningen B propeller series. The Wageningen B propeller series is a general purpose series. This series is expressed with open water diagrams obtained from model tests where the  $K_T$ - $K_Q$ -J curves are showed for propellers with constant blade number (Z) and constant blade area ratio ( $A_E/A_0$ ) but variable pitch ratios (P/D). Because the open water experiments are made in fresh water, this must be considered in the design calculations. The Wageningen B series propellers are extensively used for the design and analysis of fixed pitch propellers.

## **II. MATERIALS AND METHODS**

The main dimension of minisubmarine 22 M presented as bellow

| Length  | : 22.0 m               |
|---|------------------------|
| Pressure hull diameter                                | : 3.0 m                |
| Displacement  | : 133 ton              |
| Wetted Surface area (fully submerged)                 | : 130.6 m <sup>2</sup> |
| l the shape (Lines Plan) of minisubmarine 22 m is pro | esented in Figure      |

http://www.ijesrt.com

And

1.



[Leksono\* et al., 7(1): January, 2018] **ICTM Value: 3.00** 

If the required thrust of minisubmarine and the main engine are known, the propeller design is carried out as follows. Firstly, the torque requirement curve K<sub>Q</sub>-J obtained according to Equation (8) is drawn over the Wageningen B open water diagram. The intersection points of this curve which express the torque requirement of the propeller and the K<sub>Q</sub> curves of different P/D values on the open water diagram describe the possible design solutions. The optimum efficiency curve is obtained by drawing vertical lines from the intersection points to the efficiency curves. And the maximum point of this curve, which represents the most efficient propeller among the different solutions satisfying the requirements, is read-off. Later the J, P/D, K<sub>T</sub>, K<sub>O</sub> and  $\eta_o$ values of the optimum propeller are read-off.


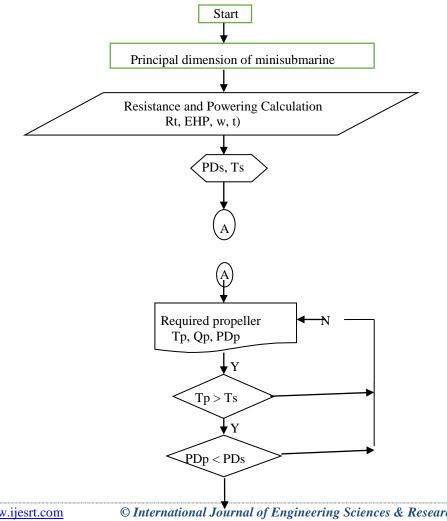


Fig.1. Lines Plan of minisubmarine 22 m

A computer code based on polynomials and open water diagram of the Wageningen B series are used in the applications of the design method. In the designing propeller of mini submarine 22 m, it follows the flowchart presented in Figure 2





[Leksono\* et al., 7(1): January, 2018] **ICTM Value: 3.00** 

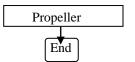


Fig. 2. Flow diagram of design propeller

#### Resistance and Effective Horsepower

The resistance calculations of Submerged bare hull were performed by using a modified Gilmer and Johnson method and called as the VT method. The viscous resistance is found using a modified Gilmer and Johnson form factor and an ITTC coefficient of friction which uses a 30% correction factor for sails and appendages. The total bare hull resistance is the sum of viscous resistance, correlation allowance and wavemaking resistance (when submarine near the water surface). The Effective Horsepower (EHP) was determined over a range of speeds by using this resistance calculation.

According to Alemayehu D, et all [5], the total resistance and effective horse power of submarine can be calculated as follow :

(1)

(4)

Total resistance

|       | $R_{Ti}$ |
|-------|----------|
| Where |          |

| XX 71     | $R_{Ti} = R_{vi} + R_{Ai}$                   | (1)                 |
|-----------|--|---------------------|
| Where     |  | $\langle 0 \rangle$ |
|           | $R_{vi} = 0.5 * \rho * (V_i)^2 * S * C_{Fi}$ | (2)                 |
| And       |  |                     |
|           | $R_{Ai} = 0.5 * \rho * (V_i)^2 * S * C_A$    | (3)                 |
| Effective | e Horse power :                              |                     |

 $EHP = 1.3 * R_{Ti} + V_i$ 

By using equation (1) through (4) the resistance and Effective Horse Power of the minisubmarine 22 m are calculated and presented in Table 1 and Table 2 respectively. The total resistance of minisubmarine 22 m at 8 knot is 4.807 kN and ilustrated in Figure 2. The Effective horse power at this speed is 49.997 kW. Both are ilustrated in Figure 3

| i  | Vi     | CA     | R <sub>an</sub> | Form fact | Rn       | CF       | R <sub>ef</sub> | Ru       |
|----|--------|--------|-----------------|-----------|----------|----------|-----------------|----------|
| 1  | 0      | 0.0006 | 0               | 1.683525  | 0        | 0        | 0               | 0        |
| 2  | 0.5144 | 0.0006 | 10.6265         | 1.683525  | 9672479  | 0.003017 | 89.96961        | 100.5961 |
| 3  | 1.0288 | 0.0006 | 42.506          | 1.683525  | 19344957 | 0.002684 | 320.0606        | 362.5666 |
| 4  | 1.5432 | 0.0006 | 95.63849        | 1.683525  | 29017436 | 0.002513 | 674.4569        | 770.0954 |
| 5  | 2.0576 | 0.0006 | 170.024         | 1.683525  | 38689915 | 0.002402 | 1146.013        | 1316.037 |
| 6  | 2.572  | 0.0006 | 265.6625        | 1.683525  | 48362393 | 0.002321 | 1730.112        | 1995.774 |
| 7  | 3.0864 | 0.0006 | 382.554         | 1.683525  | 58034872 | 0.002258 | 2423.379        | 2805.933 |
| 8  | 3.6008 | 0.0006 | 520.6985        | 1.683525  | 67707350 | 0.002206 | 3223.177        | 3743.875 |
| 9  | 4.1152 | 0.0006 | 680.096         | 1.683525  | 77379829 | 0.002163 | 4127.353        | 4807.449 |
| 10 | 4.6296 | 0.0006 | 860.7464        | 1.683525  | 87052308 | 0.002126 | 5134.097        | 5994.844 |
| 11 | 5.144  | 0.0006 | 1062.65         | 1.683525  | 96724786 | 0.002093 | 6241.852        | 7304.502 |

Table 1. Total Resistance calculation of Minisubmarine



[Leksono\* et al., 7(1): January, 2018] ICTM Value: 3.00

**ISSN: 2277-9655 Impact Factor: 4.116 CODEN: IJESS7** 

|  |   | V <sub>i</sub> (knt) | R <sub>I</sub> EHP |          |       |
|--|---|----------------------|--------------------|----------|-------|
|  |   | 0                    | 0                  | 0        |       |
|  |   | 1                    | 0.100596           | 0.130775 |       |
|  |   | 2                    | 0.362567           | 0.942673 |       |
|  |   | 3                    | 0.770095           | 3.008372 |       |
|  |   | 4                    | 1.316037           | 6.843393 |       |
|  |   | 5                    | 1.995774           | 12.97253 |       |
|  |   | 6                    | 2.805933           | 21.88627 |       |
|  |   | 7                    | 3.743875           | 34.06926 |       |
|  |   | 8                    | 4.807449           | 49.99747 |       |
|  |   | 9                    | 5.994844           | 70.13967 |       |
|  |   | 10                   | 7.304502           | 94.95853 |       |
| RT (kN)<br>2<br>2<br>0<br>0<br>0<br>0<br>0 | , |                      |                    |          | *     |
| 3  | 2 |                      |                    |          |       |
| 2  | 2 | 2                    | 4 6                | 8        | 10 12 |

Table 2. Total Resistance and Effective Horse Power over speed range R.

Fig. 2. Total Resistance according to VT method

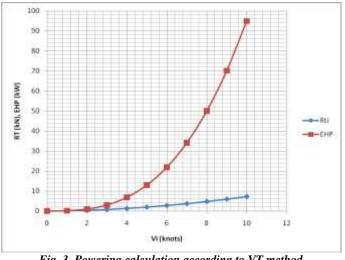


Fig. 3. Powering calculation according to VT method

## **III. RESULTS AND DISCUSSION**

Initial design variable requirements of the propeller are the delivered power (P<sub>D</sub>), the advance speed (V<sub>A</sub>), the number of propeller revolutions (n), the blade number (Z) and the blade area ratio (A<sub>E</sub>/A<sub>0</sub>) are known and the

http://www.ijesrt.com



#### [Leksono\* *et al.*, 7(1): January, 2018] IC<sup>TM</sup> Value: 3.00

pitch ratio (P/D), the diameter (D) and the performance characteristics ( $J_{,} K_{T}, K_{Q}, \eta_{o}$ ) are investigated among probable solutions. All of variables are defined as

$$J = \frac{V_a}{n*D}.$$

$$K_t = \frac{T}{C*n^2*D^4}$$
(5)
(6)

$$K_q = \frac{Q}{\frac{\pi^2 + 2\pi}{2}}$$
(7)

$$\rho^* n^2 * D^3$$
  
 $P_{Dn} = 2^* \pi^* Q^* n$ 
(8)

The required Thrust for moving forward can be calculated by the emperical formulas as stated bellow

$$w = 1 - 0.371 - 1.7151 * \left( \frac{\frac{D_p}{D}}{\sqrt{C_{WS} \frac{LOA}{D}}} \right)$$
(9)

Where

$$C_{WS} = \frac{S}{\pi * L_{OA} * D}$$

if w > 0.2, used w = 0.205

$$t = 1 - 0.632 - 1.3766 * \left(\frac{\frac{D_{p}}{D}}{\sqrt{C_{WS} * \frac{L_{OA}}{D}}}\right)$$
(1)

if t<0.17, used t=0.17

$$V_A = Vi *(1 - w)$$
(11)  
$$T = \frac{R_T}{(1 - t)}$$
(12)

$$\eta_{H} = \frac{1-t}{1-w} \tag{13}$$

$$THD EHP \tag{14}$$

$$THP = \frac{EHP}{\eta_H} \tag{14}$$

Based on the formula that mentioned in equation (9) through (10) above, wake fraction and thrust deduction fraction of minisubmarine 22 m respectively are 0.205 and 0.15. The required thrust and THP for minisubmarine moving forward 8 knots can be calculated by using equation (12) and (14). And it's found that the required thrust is 5.656 kN and THP is 46.762 kW.

0)

The diameter of propeller should be 0.4 - 0.6 of the diamater pressure hull and the RPM of the propeller is 200 rpm (minisubmarine). This value is very common in the operation of mini submarine propeller. Propeller with 7 blades was used. Table 3 shows the different in blade area ratio affected on the efficiency of propeller B7. Based on it, the propeller with blade area ratio 0.85 has a highest value in efficiency.

| Tuble.5. Tropeller characteristic of mini submarile 22 m |       |                |                  |          |      |  |
|--|-------|----------------|------------------|----------|------|--|
| $A_E/A_0$  | J     | K <sub>T</sub> | 10K <sub>Q</sub> | $\eta_o$ | P/D  |  |
| 0.55   | 0.650 | 0.1714         | 0.2817           | 0.6296   | 0.90 |  |
| 0.55   | 0.650 | 0.2006         | 0.3320           | 0.6216   | 0.95 |  |
| 0.70   | 0.650 | 0.1703         | 0.2760           | 0.6387   | 0.90 |  |
| 0.70   | 0.650 | 0.2006         | 0.3278           | 0.6053   | 0.95 |  |
| 0.85   | 0.650 | 0.1684         | 0.2730           | 0.6386   | 0.90 |  |
| 0.85   | 0.650 | 0.1993         | 0.3258           | 0.6331   | 0.95 |  |

Table.3. Propeller characteristic of mini submarine 22 m

http://www.ijesrt.com

<sup>©</sup> International Journal of Engineering Sciences & Research Technology



[Leksono\* *et al.*, 7(1): January, 2018] IC<sup>TM</sup> Value: 3.00

The chosen propeller for minisubmarine 22 m isDiameter: 1.2 mNumber of blade (Z): 7Blade are ratio  $(A_E/A_O)$ : 0.85PDRA: 0.9

Figure 4 shows the open water diagram of B7-85 and the drawing of propeller B7-85 was presented in Figure 5.

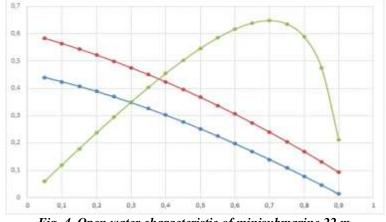


Fig. 4. Open water characteristic of minisubmarine 22 m

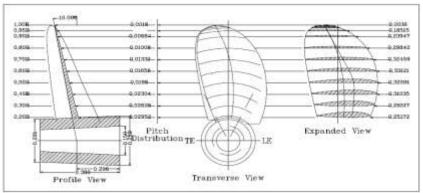


Fig.5. Propeller B7-85 for Minisubmarine 22m

## **IV. CONCLUSION**

Chosing a type of propeller as a propulsion for mini submarine, the required thrust and the available power of main engine are absolutely to be known. For minisubmarine 22 m, the series data of Troost (Wageningen B-series) is recommended as one of propeller type that could be used as a propulsion of minisubmarine

## V. ACKNOWLEDGEMENTS

We gratefully thanks to the Head of Balai Teknologi Hidrodinamika – BPPT for allowing us to conduct the research and use the facilities of Indonesian Hydrodinamics Laboratory.

## VI. REFERENCES

[1] Troost, L.: "Open Water Tests Series with Modern Propeller Forms", Trans. NECIES, Vol. 54 (1938)

[2] Lammaren, W.P.A. van, Manen, J.D. van, Oosterveld, M.W.C.: "The Wageningen B-Screw Series", SNAME

Trans. (1969)

- [3] Kuiper, G :" The Wageninegn Propeller Series", MARIN publication 92-001, 1992
- [4] Oosterveld, M.W.C., Oossanen, P. van: "Further Computer Analysed Data of the Wageningen B-Screw Series", ISP, Vol. 22, No. 251 (1975)
- [5] Aleyamehu, D, Boyle, RB, Eaton, E, Lynch, T, Stepanchik, J. Yon, R, "Design Report Guided Missile Submarine SSG(X), Aerospace and Ocean Engineering, Virginia Technology, 2006

http://www.ijesrt.com